
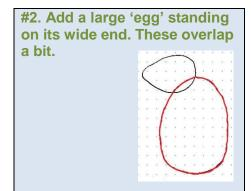



www.Creative-Bible-Journaling.com

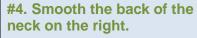
Directions

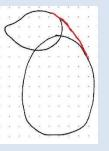
Starting with Pencil, Draw the RED Ink in Each Step. Then Ink All Lines. Erase Pencil. Color.


















#7. Add back feet and haunch.



- #8. Pencil a guide for the bristles where yellow line indicates.
- #9. Draw bristles with deep 'V's.
- #10. Ink bristles first. Then ink back between and over them as shown by green line.

#11. Ink remainder, erase pencil. Color.

