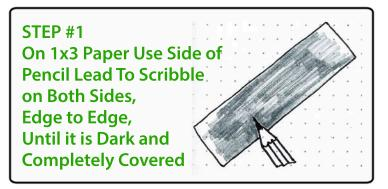
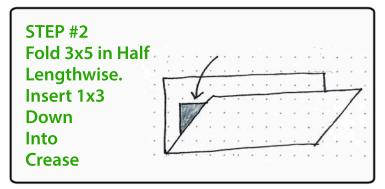





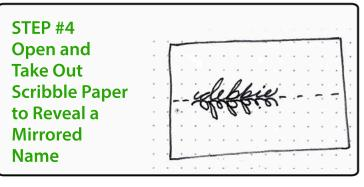
Need THREE Pieces of Paper: 1) 1"x3", 2) 3"x5", 3) Finish Piece or Bible



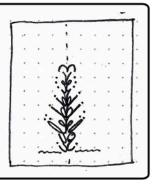








STEP #5
Rotate To Place Big
Letter on Bottom.
Add Dots, Circles
& Swirls. Mirroring
On Both Sides. Add
Short Lines for the "Dirt"



STEP #6 Add Tiny Flower To The Top





Color as Desired

STEP #7 Use Light Pad Or Window To Trace Onto Clean Paper Or Bible

